



## THE ONLY WAY TO INSTALL ANY TANKLESS WATER HEATER PATENTED TECHNOLOGY

# Webstone

TANKLESS WATER HEATER SERVICE VALVES

# THE ORIGINAL TANKLESS WATER HEATER **SERVICE VALVES**

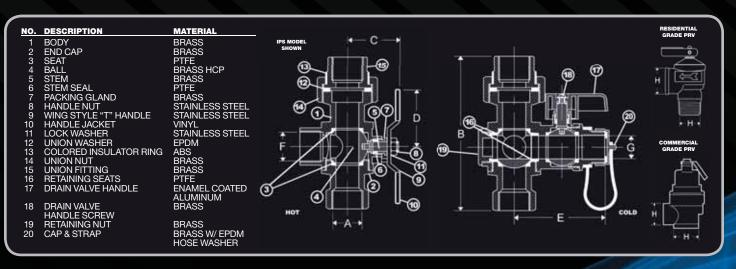
- Heavy duty full port forged brass with full port main flow channel & drain
- 304 Stainless steel wing handle for easy actuation of the main ball
- Color coded insulator rings for easy identification of hot & cold valves
- Aluminum handle for easy actuation of the drain ball
- Available in threaded, sweat, & push on connections
- Available with or without a pressure relief valve (PRV)
- Available as a Residential Kit (150 PSI/ 200,000 BTU PRV) or Commercial Kit (150 PSI/ 2,700,000 BTU PRV)

Certified to NSF/ANSI 61-8 PATENTED (3/4" ONLY) TECHNOLOGY

Sec.

THE ISOLATOR® E-X-P <sup>™</sup> TANKLESS WATER HEATER SERVICE VALVE KITS											
Hot & Cold Set of Full Po w/ Hi-Flow Drains & Pres											9001 WOG
	ITEM #	SIZE	CTN/CS	A	в	С	D		F	G	н
PS UNION × IPS	40443	3/4"	1/8	3/4	4 7/8	1 3/4	1 7/8	2 7/8	3/4	3/4	
PS UNION X IPS	40444	1"	1/8	1	5 3/8	2 1/8	2	3 5/16	3/4	3/4	-
IPS UNION × SWT	50443	3/4"	1/8	3/4	4 7/8	1 7/8	1 7/8	2 7/8	3/4	3/4	-
PS UNION X SWI	50444	1"	1/8	1	5 3/8	2 1/8	2	3 5/16	3/4	3/4	-
PS UNION × PUSH	60443	3/4"	1/8	3/4	6 1/8	1 3/4	1 7/8	2 7/8	3/4	3/4	
PS UNION × PUSH	60444	1"	1/8	1	6 3/4	2 1/8	2	3 5/16	3/4	3/4	
				(150 F	PSI/200,0	/E KITS 00 BTU)				ISO	9001
NCLUDES RESIDENTI Hot & Cold Set of Full Po w/ Hi-Flow Drains & Pres	ort Forged Bra ssure Relief Va	iss Ball V alve Outle	⁄alves et			00 BTU)		_		600	WOG
Hot & Cold Set of Full Po	ort Forged Bra ssure Relief Va ITEM #	ss Ball V alve Outle <b>SIZE</b>	/alves et CTN/CS	A	В	00 BTU) c	D 1 7/9	<b>E</b>	<b>F</b>	600 <b>G</b>	WOG H
Hot & Cold Set of Full Po w/ Hi-Flow Drains & Pres	ort Forged Bra ssure Relief Va	iss Ball V alve Outle	⁄alves et			00 BTU)	<b>D</b> 1 7/8 2	<b>E</b> 2 7/8 3 5/16	<b>F</b> 3/4 3/4	600	WOG
Hot & Cold Set of Full Po w/ Hi-Flow Drains & Pres	ort Forged Bra ssure Relief Va ITEM # 40443PR	ss Ball V alve Outle <b>SIZE</b> 3/4"	/alves et <u>CTN/CS</u> 1/8	A	<b>B</b> 4 7/8	00 BTU) <u>c</u> 1 3/4	1 7/8	2 7/8	3/4	600 <b>G</b> 3/4	WOG <u>H</u> 3/4
Hot & Cold Set of Full Po w/ Hi-Flow Drains & Pres	rt Forged Bra ssure Relief Va <b>ITEM #</b> 40443PR 40444PR	alve Outle <b>size</b> 3/4" 1"	/alves et <u>CTN/CS</u> 1/8 1/8	<b>A</b> 3/4 1	<b>B</b> 4 7/8 5 3/8	00 BTU) c 1 3/4 2 1/8	1 7/8 2	2 7/8 3 5/16	3/4 3/4	600 <b>G</b> 3/4 3/4	WOG <b>H</b> 3/4 3/4
Hot & Cold Set of Full Po w/ Hi-Flow Drains & Pres PS UNION × IPS PS UNION × SWT	rt Forged Bra ssure Relief Va ITEM # 40443PR 40444PR 50443PR	lss Ball V alve Outle <u>SIZE</u> 3/4" 1" 3/4"	/alves et <u>CTN/CS</u> 1/8 1/8 1/8	<b>A</b> 3/4 1 3/4	<b>B</b> 4 7/8 5 3/8 4 7/8	00 BTU) c 1 3/4 2 1/8 1 7/8	1 7/8 2 1 7/8	2 7/8 3 5/16 2 7/8	3/4 3/4 3/4	600 <b>G</b> 3/4 3/4 3/4	WOG <b>H</b> 3/4 3/4 3/4
Hot & Cold Set of Full Po w/ Hi-Flow Drains & Pres	rt Forged Bra ssure Relief Va <b>ITEM #</b> 40443PR 40444PR 50443PR 50444PR	ss Ball V alve Outle 3/4" 1" 3/4" 1"	ralves et <u>CTN/CS</u> 1/8 1/8 1/8 1/8	<b>A</b> 3/4 1 3/4 1	<b>B</b> 4 7/8 5 3/8 4 7/8 5 3/8	<b>c</b> 1 3/4 2 1/8 1 7/8 2 1/8	1 7/8 2 1 7/8 2	2 7/8 3 5/16 2 7/8 3 5/16	3/4 3/4 3/4 3/4	600 <b>G</b> 3/4 3/4 3/4 3/4	WOG H 3/4 3/4 3/4 3/4
Hot & Cold Set of Full Po // Hi-Flow Drains & Pres PS UNION × IPS PS UNION × SWT PS UNION × PUSH	rt Forged Bra sure Relief Va 1TEM # 40443PR 40444PR 50443PR 50443PR 60443PR 60444PR	ss Ball V alve Outle 3/4" 1" 3/4" 1" 3/4" 1"	raives et 1/8 1/8 1/8 1/8 1/8 1/8 1/8	<b>A</b> 3/4 1 3/4 1 3/4 1	<b>B</b> 4 7/8 5 3/8 4 7/8 5 3/8 6 1/8 6 3/4	c 1 3/4 2 1/8 1 7/8 2 1/8 1 3/4 2 1/8	1 7/8 2 1 7/8 2 1 7/8	2 7/8 3 5/16 2 7/8 3 5/16 2 7/8 2 7/8	3/4 3/4 3/4 3/4 3/4 3/4	600 <b>G</b> 3/4 3/4 3/4 3/4 3/4	WOG # 3/4 3/4 3/4 3/4 3/4
Hot & Cold Set of Full Po // Hi-Flow Drains & Pres PS UNION × IPS PS UNION × SWT	rt Forged Bra sure Relief Va 40443PR 40444PR 50443PR 50443PR 60443PR 60443PR 60444PR	ss Ball V alve Outle 3/4" 1" 3/4" 1" 3/4" 1" 3/4" 1"	raives et 1/8 1/8 1/8 1/8 1/8 1/8 1/8 1/8 R HEATER	A 3/4 1 3/4 1 3/4 1 SERV	<b>B</b> 4 7/8 5 3/8 4 7/8 5 3/8 6 1/8 6 3/4	c   1 3/4   2 1/8   1 7/8   2 1/8   1 3/4   2 1/8   1 3/4   2 1/8   1 3/4   2 1/8	1 7/8 2 1 7/8 2 1 7/8 2	2 7/8 3 5/16 2 7/8 3 5/16 2 7/8 2 7/8 3 5/16	3/4 3/4 3/4 3/4 3/4 3/4	600 <b>G</b> 3/4 3/4 3/4 3/4 3/4 3/4 3/4	WOG # 3/4 3/4 3/4 3/4 3/4 3/4

NCLUDES COMMERCIAL GRADE PRESSURE RELIEF VALVE (150 PSI/2,703,000 BTU) & CLUSE NIPPLE											
Hot & Cold Set of Full Port Forged Brass Ball Valves w/ Hi-Flow Drains & Pressure Relief Valve Outlet									ISO 9001 600 WOG		
	ITEM #	SIZE	CTN/CS	A	В	С	D	E	F	G	н
IPS UNION × IPS	40443PR2	3/4"	1/8	3/4	4 7/8	1 3/4	1 7/8	2 7/8	3/4	3/4	3/4
	40444PR2	1"	1/8	1	5 3/8	2 1/8	2	3 5/16	3/4	3/4	3/4
IPS UNION × SWT	50443PR2	3/4"	1/8	3/4	4 7/8	1 7/8	1 7/8	2 7/8	3/4	3/4	3/4
	50444PR2	1"	1/8	1	5 3/8	2 1/8	2	3 5/16	3/4	3/4	3/4
IPS UNION × PUSH	60443PR2	3/4"	1/8	3/4	6 1/8	1 3/4	1 7/8	2 7/8	3/4	3/4	3/4
	60444PR2	1"	1/8	1	6 3/4	2 1/8	2	3 5/16	3/4	3/4	3/4





#### NEED A CUSTOM KIT? CALL OUR SALES PROFESSIONALS AT (800) 225-9529 TO DESIGN A KIT TO MEET YOUR SPECIFIC NEEDS.



40443COM IPS ISOLATOR<sup>®</sup> E-X-P<sup>™</sup> Complete 50443COM SWT ISOLATOR<sup>®</sup> E-X-P<sup>™</sup> Complete

3/4" CGA GAS BALL VALVE

- 24" × 3/4" BRAIDED WATER CONNECTORS
- 24" × 3/4" GAS FLEX LINE
- 200,000 BTU PRESSURE RELIEF VALVE





# COMPACT VERSION OF OUR ORIGINAL ISOLATOR E-X-P

- Performs all of the same functions of our original E-X-P
- Heavy duty full port forged brass with full port main flow channel
- Uniquely designed lever/wing handle for easy actuation of the main ball
- Color coded aluminum handles for easy identification of hot & cold values
- Large drain port
- Available in threaded & sweat connections
- Available as a Residential Kit (150 PSI/ 200,000 BTU PRV) or Commercial Kit (150 PSI/ 2,700,000 BTU PRV)

Hot & Cold Set of Full P		ss Ball \				00 BTU)				500	WOG
w/ Hi-Flow Drains & Pre											900
	ITEM #	SIZE	CTN/CS	A	в	С	D	E	F	G	н
PS UNION × IPS	44443PR	3/4"	1/10	3/4	4 1/4	1 5/8	2 5/8	2 3/4	3/4	1/2	3/
PS UNION × IPS	4444PR	1"	1/8	1	5	2 3/8	2 3/8	2 3/4	3/4	3/4	3/
	54443PR	3/4"	1/10	3/4	4 3/4	1 5/8	2 5/8	2 3/4	3/4	1/2	3/
PS UNION × SWT	54444PR	1"	1/8	1	5 1/8	2 3/8	2 3/8	2 3/4	3/4	3/4	3/
THE ISOLATOR® E-X-	P E2 <sup>™</sup> TANKLE	SS WA	TER HEAT	ER SE	RVICE V	ALVE KIT	ſS				
							-	J) & CLOS	SE NIPP	LE	
NCLUDES COMMER Hot & Cold Set of Full P	CIAL GRADE F ort Forged Bras	SS Ball V	J <mark>RE RELIE</mark> /alves				-	J) & CLOS	SE NIPP	500	
NCLUDES COMMER Hot & Cold Set of Full P	CIAL GRADE F ort Forged Bras	SS Ball V	J <mark>RE RELIE</mark> /alves				-	J) & CLOS	SE NIPP	500	
NCLUDES COMMER Hot & Cold Set of Full P	CIAL GRADE F ort Forged Bras	SS Ball V	J <mark>RE RELIE</mark> /alves				-	J) & CLOS	SE NIPF	500	900
NCLUDES COMMER Hot & Cold Set of Full P w/ Hi-Flow Drains & Pre	CIAL GRADE F ort Forged Bras essure Relief Va	PRESSU ss Ball V lve Outl	J <b>RE RELIE</b> /alves et	FVAL	VE (150 F	PSI/2,703	,000 BTU			500 ISO	900 H
NCLUDES COMMER Hot & Cold Set of Full P w/ Hi-Flow Drains & Pre	CIAL GRADE F ort Forged Bras essure Relief Va ITEM #	PRESSU ss Ball V lve Outl SIZE	JRE RELIE /alves et CTN/CS	F VAL	VE (150 F в	°SI/2,703 C	5,000 BTU D	E	F	500 ISO <b>G</b>	900 <b>H</b> 3/4
THE ISOLATOR® E-X- INCLUDES COMMER Hot & Cold Set of Full P w/ Hi-Flow Drains & Pre IPS UNION × IPS	CIAL GRADE F ort Forged Bras ssure Relief Va ITEM # 44443PR2	PRESSU ss Ball V lve Outl SIZE 3/4"	JRE RELIE /alves et <u>CTN/CS</u> 1/6	F VAL	VE (150 F B 4 1/4	<b>c</b> 1 5/8	<b>D</b> 2 5/8	<b>E</b> 2 3/4	<b>F</b> 3/4	500 ISO <b>G</b> 1/2	WO 900 <b>H</b> 3/4 3/4



LEADOFREE CLEAN BRASS THE CLEAR CHOICE FOR THE PROFESSIONAL

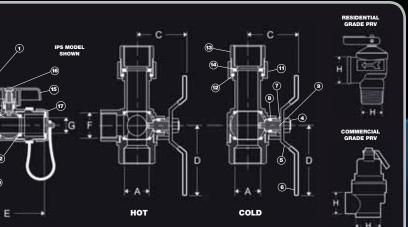
Available with lead-free CLEANBRASS construction for compliance with AB 1953 - Annex G







#### Certified to NSF/ANSI 61-8 PATENTED TECHNOLOGY



# TANKLESS WATER HEATER SERVICE VALVES

# COMPACT VERSION OF OUR ORIGINAL ISOLATOR E-X-P WITH AN ADJUSTABLE PRESSURE RELIEF VALVE OUTLET

- Performs all of the same functions of our original E-X-P & E2
- Adjustable pressure relief valve fitting for use with pipe covers and recessed boxes
- Heavy duty full port forged brass with full port main flow channel
- Uniquely designed lever/wing handle for easy actuation of the main ball
- Color coded aluminum handles for actuation of the drain ball
- Large drain port outlets
- Available in threaded & sweat connections
- Available as a Residential Kit (150 PSI/ 200,000 BTU PRV) or Commercial Kit (150 PSI/ 2,700,000 BTU PRV)

THE ISOLATOR <sup>®</sup> E-X-P E3 <sup>™</sup> TANKLESS WATER HEATER SERVICE VALVE KITS												
NCLUDES RESIDENTIAL PRESSURE RELIEF VALVE (150 PSI/200,000 BTU)												
Hot & Cold Set of Full Port Forged Brass Ball Valves							500	WOG				
w/ Hi-Flow Drains & Ad	ljustable Pres	sure R	elief Valve (	Outlet							ISO	9001
	ITEM #	SIZE	CTN/CS	A	B (COLD)	B (HOT)	С	D	E	F	G	н
IPS UNION × IPS	45443PR	3/4"	1/10	3/4	4 1/4	5 7/8	1 5/8	2 5/8	2 3/4	3/4	1/2	3/4
<b>IPS UNION × SWT</b>	55443PR	3/4"	1/10	3/4	4 3/4	6 3/8	1 5/8	2 5/8	2 3/4	3/4	1/2	3/4
THE ISOLATOR® E-X-	P E3 <sup>™</sup> TANK	LESS	WATER HE	EATE	R SERVICE	E VALVE K	ITS					
INCLUDES COMMER	CIAL GRAD	E PRE	SSURE RE	LIEF	VALVE (15	0 PSI/2,70	03,000 B	3TU) & CI	LOSE NI	PPLE		
Hot & Cold Set of Full F	Port Forged B	Brass B	all Valves									
w/ Hi-Flow Drains & Ad	ljustable Pres	sure R	elief Valve (	Outlet							ISO	9001
	ITEM #	SIZE	CTN/CS	A	B (COLD)	B (HOT)	С	D	E	F	G	н
<b>IPS UNION × IPS</b>	45443PR2	3/4"	1/6	3/4	4 1/4	5 7/8	1 5/8	2 5/8	2 3/4	3/4	1/2	3/4
<b>IPS UNION × SWT</b>	55443PR2	3/4"	1/6	3/4	4 3/4	6 3/8	1 5/8	2 5/8	2 3/4	3/4	1/2	3/4



## A PERFECT FIT FOR INSTALLATION IN RECESSED BOXES OR OTHER TIGHT QUARTERS


#### ADJUSTABLE 180°

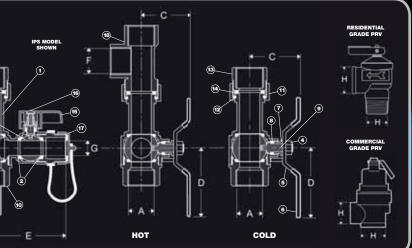


NO.	DISCRIPTION	MATERIAL	
1	BODY	BRASS	
	SEATS	PTFE	
3		BRASS HCP	
4		STAINLESS STEEL	
5	WING STYLE "T" HANDLE	STAINLESS STEEL	
6	HANDLE JACKET	VINYL GRIP	
7	PACKING GLAND	BRASS	3
8	STEM SEAL	PTFE	
9		BRASS	
10	END CAP UNION NUT	BRASS	
11		BRASS	в
		STAINLESS STEEL	
	UNION FITTING WASHER	BRASS	
14			
		ALUMINUM	
16	DRAIN VALVE	BRASS	
	HANDLE SCREW	Brinkoo	
17	CAP AND STRAP	BRASS W/ EPDM HOSE WASHER	
18	RELOCATION ADAPTER		
	(HOT)		DRAII

**NEED A CUSTOM KIT?** 

CALL OUR SALES PROFESSIONALS AT (800) 225-9529 TO DESIGN A KIT TO MEET YOUR SPECIFIC NEEDS.





## ISOLATOR<sup>®</sup> E-X-P<sup>™</sup> ACCESSORIES AVAILABLE TO MAKE YOUR JOB EASIER



#### 40463 (EXP) & 29032 (E2 or E3) 1/2" Union Adapter Kits

Use these kits to change the inlet connection of your service valves from  $\frac{3}{2}$ ".



#### 28003 (EXP) & 28023 (E2) Relocation adapter kit

Use this kit to relocate the direction of the pressure relief valve in recessed boxes, tight or unique installations.

#### 20713 & 20723 Pressure Relief Valves

Residential version (20713 - 150 PSI/ 200,000 BTU) or Commercial version (20723 - 150 PSI/ 2.7 million BTU – requires close nipple # 29003)



#### THE VALVE OF YOUR CHOICE... WITH THE ACCESSORIES THAT YOU NEED

- The highest level of service & protection
- Higher BTU gas connectors designed specifically for use with tankless water heaters
- Burst resistant stainless steel braided water lines that meet the specs of every TWH manufacturer
- An original Webstone CSA certified Gas Ball Valve
- The only service valves of their kind backed by a lifetime warranty

## BENEFITS

- Quicker, consistent quality installation
- Fewer leak paths
- Allows for easy cleaning or flushing of system
- Allows for one person diagnostic testing of water heater unit

**EASY** two step installation of your tankless water heater with unsurpassed safety, features and benefits. This complete kit provides easy installation AND easy servicing for the life of the system.

**XTRA** features like full ports for full flow throughout both valves including large drain outlets for complete and accurate diagnostic testing of your heater. Purging, draining or cleaning your system is a snap with independently operated built-in quarter-turn drain valves.

**PROTECTION** for the life of your system. Emergencies are handled with quick quarter turn ball valve shut offs for total isolation of your system in seconds. Repair or replace your heater in minutes with easy-fit union style connections that do not disturb your piping system. Best still, all Webstone products are backed by the unbeatable Web Warranty, guaranteeing you a lifetime of trouble free service.

E-X-P IPS				
TEMP °F	WOG			
100	600			
150	490			
180 478				

-X-P SW	Т
TEMP °F	

	WUG
100	600
150	485
180	431

#### E-X-P PUSH

TEMP °F	WOG
100	200
150	200
180	200

### E2 & E3

TEMP °F	WOG
100	500
150	408
180	398

One Appian Way, Worcester, MA 01610 Phone: (800) 225-9529 • Fax: (800) 336-5133 sales@webstonevalves.com • www.webstonevalves.com