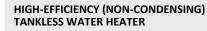


RL94i (REU-VC2537FFUD-l INTERNAL (INDOOR) NON-CONDENSING TANKLESS WATER HEATER

RESIDENTIAL AND COMMERCIAL



Installation Type	Internal (Indoor) Residential and Commercial Applications; Certified for installation in Manufactured (Mobile) Homes
Model Number	RL94i (REU-VC2537FFUD-US)
Approved Gas Types	Natural and Propane
High Altitude Approved	Up to 10,200 ft. (3,109 m)
Water Flow Control	Water Flow Sensor, Electronic Water Control and Fixed Bypass Control
Uniform Energy Factor (UEF)	0.81
Energy Factor (For Canada)	0.82
Controller	Included: MC-91-2US Optional: MC-100V-1US (Deluxe), BC-100V-1US (Bathroom), MCC-91-2US (Hydronic and Commercial Applications), MC-195T-US (for use with Circ-Logic), Control-R™ Wi-Fi Module
Certifications	AHRI, ANSI Z21.10.3, and CSA 4.3

Warranty

- Heat Exchanger: 12 years* for residential •
- All Other Parts and Components: 5 Years*
- Reasonable Labor: 1 Year
- * 3 years if used as a circulation water heater within a circulation loop when the water heater is in series with a circulation system and all circulating water flows through the water heater, and where an aquastat/thermostat, timer, or an on-demand recirculation system is not incorporated. Refer to the Tankless Water Heater Installation and Operation manual for complete warranty information.

Safety Devices

Flame Failure - Flame Rod, Boiling Protection, Combustion Fan RPM Check, Over Current - Glass Fuse, Remaining Flame (OHS), Thermal Fuse and Automatic Frost Protection

Included with Purchase

Tankless Water Heater, Color Coded Cold (Blue) and Hot (Red) Isolation Valves, Pressure Relief Valve, MC-91-2 Temperature Controller

Additional Features

- Air Quality Management District 40 ng/J or 55 ppm NOx Emission Levels
- Complies with South Coast 1/2 in. (13 mm) Gas Line Compatible
 - Wi-Fi & Recirculation Capable



CERTIFIED TO ANSI Z21.10.3 - CSA 4.3



EASE OF INSTALLATION AND **SERVICEABILITY**

- Compact Design to Save Space
- Wi-Fi Technology for Remote Monitoring, Management and Recirculation Control.
- Simple Gas Conversion
- Includes Certified Isolation Valves for Potable Water

OPTIONAL ACCESSORIES

Condensate Neutralizer, ScaleCutter, Additional Controllers, Pipe Cover, EZConnect[™] Cables, Control-R[™] Wi-Fi Module, External Recirculation Pump, Wireless Accessories, and many more.

Visit rinnai.us for a complete list of accessories.

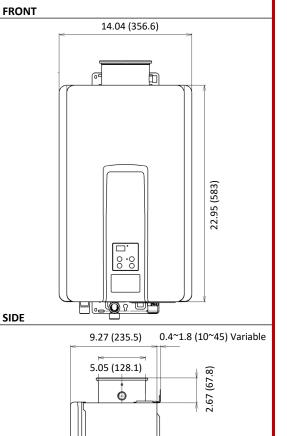
RINNALUS • 1-800-621-9419

TECHNICAL SPECIFICATIONS

SPECIFICATION		RL94i		
Dimensions - w, h, d		14.04 in. x 22.95 in. x 9.27 in. (356.6 mm x 583 mm x 235.5 mm)		
	mum Gas sumption Btu/h	10,300		
Maximum Gas Consumption Btu/h		199,000		
Flow Rate ¹ (Min - Max)		0.26 - 9.8 GPM (1.0 - 37.1 L/min)		
Weight		46.3 lbs. (21.0 kg.)		
Soun	id Level	47 dB		
	Normal	97 W		
_	Standby	2 W		
Electrical	Freeze Protection	120 W		
	Max With Pump	8 Amps		
ш	Max Without Pump	4 Amps		
	Fuse	10 Amps		
Temperature (with remote)		98° - 120° F (37°C - 49°C) (factory default) 98° - 185° F (37° - 85° C) available with the MCC-91-2 controller for commercial and hydronic applications		
Temperature (without remote)		120° F (49°C) (factory default) and 140° F (60°C)		
Gas Supply Pressure ²		 Natural: 4 in. w.c 10.5 in. w.c. (2.5 mbar – 26.1 mbar) Propane: 8 in. w.c 13.5 in. w.c. (20 mbar – 33.6 mbar) 		
Ignition System		Direct Electronic Ignition		
Electronic Connections		 Appliance: AC 120 Volts, 60Hz. Temperature Controller: DC 12 Volts (Digital) 		
Water Supply Pressure		 Minimum: 20 PSI (Recommended 30-80 PSI for max performance) Maximum: 150 PSI 		
Controller Cable		Non-Polarized Two Core Cable (Minimum 22 AWG)		
Service Connections		 Gas Supply: 3/4 in. (19 mm) NPT Cold Water Inlet: 3/4 in. (19 mm) NPT Hot Water Outlet: 3/4 in. (19 mm) NPT 		
Clearances from Combustibles		 Top: 6 in. (152 mm) Bottom/Ground: 12 in. (305 mm) Front: 6 in. (152 mm)* Back: 0 in. Back: 2 in. (51 mm) Vent: 0 in. 		
Clearances from Non-Combustibles		 Top: 2 in. (51 mm) Bottom/Ground: 12 in. (305 mm) Front: 6 in. (152 mm)* Back: 0 in. Back: 1/2 in. (13 mm) Vent: 0 in. 		

DIMENSIONS

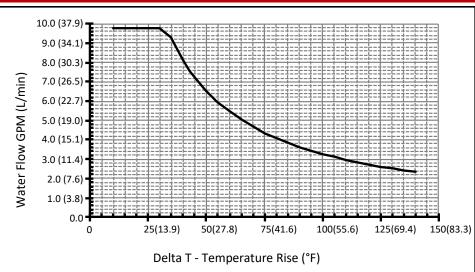
in. (mm)



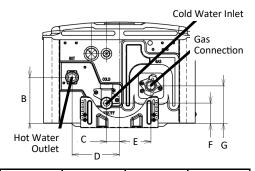
* Clearance for servicing is 24 in. (610 mm) in front of water heater

¹ Minimum flow may vary slightly depending on the temperature setting and the inlet water temperature. Minimum activation flow is 0.4 GPM (1.5 L/min).
 ² The maximum gas supply pressure must not exceed the value specified by the manufacturer.

WATER FLOW CURVE







PH-U S

А

DIMENSION	Inches (mm)	DIMENSION	Inches (mm)
A (GAS)	1.31 (33.2)	D	4.33 (110)
A (COLD)	1.93 (49)	E	2.89 (73.3)
A (HOT)	1.35 (34.4)	F	1.85 (47)
В	4.21 (106.9)	G	3.44 (87.3)
С	1.17 (29.8)		

Rinnai America Corporation • 103 International Drive, Peachtree City, GA 30269 • 1-800-621-9419 • rinnai.us ©2018 Rinnai America Corporation. Rinnai America Corporation continually updates materials, and as such, content is subject to change without notice. Local, state, provincial, federal and national fuel gas codes must be adhered to prior to and upon installation.