# AZ41E12DAB GE Zoneline® Deluxe Series Cooling and Electric Heat Unit, 208/230 Volt

Wall Case Dimensions

#### Dimensions and Installation Information (in inches) Electrical Wiring

All wiring, including installation of receptacle, must be made in accordance with local electrical codes and regulations.

**Note:** Aluminum wiring may pose special problems – consult a qualified electrician.

# **Grille Options**

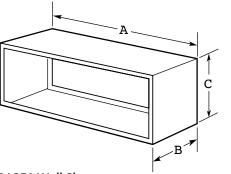
Stamped Aluminum Grille – RAG60

Exterior Architectural Louvers Durable Polycarbonate: RAG61 (Beige) RAG63 (Bittersweet)

RAG62 (Maple) RAG67 (Extruded Aluminum)

# **Retrofit Kits:**

RAK901L – Wall Case Insulation for use with heat pumps. RAK40 – Deflector Kit to adapt chassis for use with existing exterior architectural louvered grilles.



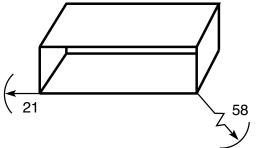
#### **RAB71 Wall Sleeve**

Heavy-gauge galvanized steel, with insulation. A - 42," B - 13-3/4," C - 16"

### **RAB77 Wall Sleeve**

Molded SMC fiberglass-reinforced polyester compound. A – 42-1/8", B– 13-7/8", C – 16-1/4

# Maximum Cord Extension (in inches)



### Wall Opening Dimensions

Add 1/4" to A and C dimensions for all cut-out size. RAB71 16-1/4" Min. H x 42-1/4" Min. W RAB71 available in 16", 24", 28" and 31" depths RAB77 16-1/2" Min. H x 42-3/8" Min. W

### **Ducted Applications**

4100 and 6100 series can be used with ductwork to heat or cool more than one room. RAK6052 Duct Adaptor is applied to top of case over air discharge/RAK601 Duct Extension is applied to right or left of adaptor. Locally fabricated ductwork may be added to extend to maximum recommended distance of 15 feet.

#### **Electrical Connection**

230/208 volt units may be plugged into a receptacle. 265 volt units are provided with a junction box and require direct connection. (NEC Requires 265V Direct Connection) See Architects and Engineers Design Data Manual for electrical connection information including use of sub-base for direct connected units. Installation must comply with local electrical codes and regulations.

#### Power Connection kits required on all Zoneline chassis.

For answers to your Monogram,<sup>®</sup> GE Profile<sup>™</sup> or GE<sup>®</sup> appliance questions, visit our website at ge.com or call GE Answer Center<sup>®</sup> service, 800.626.2000.



230/208 Volt Line Cord Connected Units						
Line Cord Kit	Electric Heat (Btuh)	Electric Heater Watts	Electric Heat Amps	Min. Circuit Protection (Amps)		
RAK3153A	8,600/7,100	2,550/2,090	11.6/10.6	15		
RAK3203A	11,700/9,600	3,450/2,820	15.5/14.1	20		
RAK3303A	17,000/13,900	5,000/4,090	22.3/20.3	30		

#### 230/208 Volt Sub-Base Connected Units


Sub-Base	Electric Heat (Btuh)	Electric Heater Watts	Electric Heat Amps	Min. Circuit Protection (Amps)
RAK204D15P	8,600/7,100	2,550/2,090	11.6/10.6	15
RAK204D20P	11,700/9,600	3,450/2,820	15.5/14.1	20
RAK204D30P	17,000/13,900	5,000/4,090	22.3/20.3	30

# AZ41E12DAB

GE Zoneline® Deluxe Series Cooling and Electric Heat Unit, 208/230 Volt

# **Features and Benefits**

- 11,800/11,500 BTUH cooling capacity
- 11.1/11.1 E.E.R
- Electronic touch controls with LED display
- 3.5 dehumidification (pints/hr.)
- 420/323 CFM indoor fan (high/low)
- 75/45 vent CFM
- R-410A refrigerant
- Electronic 7-step temperature limiting to prevent overcooling or overheating of room
- Heat Sentinel
- 29 Sound Transmission Class (STC)
- Warm Grey Beige



For answers to your Monogram,<sup>®</sup> GE Profile<sup>™</sup> or GE<sup>®</sup> appliance questions, visit our website at ge.com or call GE Answer Center<sup>®</sup> service, 800.626.2000.

