

Model NC380-SV-ASME Commercial Water Heater Specification Sheet

Job Name		
Location		
Architect/Engineer		
Contractor		
Model No.		
Gas Type		
No. of Units	Total BTU/hr Input	
	· · · · · · · · · · · · · · · · · · ·	
Notes		


- Standard Input gas consumption ranges from 22,500 BTUh to 380,000 BTUh
- **Compact Design** ANSI Z21.10.3/CSA 4.3 certified design that can be wall-mounted indoors or installed outdoors using optional Vent Cap
- Durable Stainless Steel Casing
- Heat Exchanger manufactured with commercial grade copper, 25% thicker piping than standard models
- Venting available in standard power vent model that requires 5" Category III stainless steel pipe
- Direct Electronic Ignition
- Multi-System Capability units can be linked together by using either the optional 2-unit Quick Connect or multi-unit System Controller for up to 24 units.
- Fully Modulating BTU input can range from 22,500 to 9.1 million BTUh (for 24-unit Multi-System)
- Thermal Efficiency 80% efficient for use with natural gas and 84% for propane
- Temperature Controls includes remote thermostat that can precisely adjust the output temperature from 100°F to 180°F
- **Safety Devices** Flame Sensor, Overheat Prevention Device, Lightning Protection Device, Freeze Protection
- Five Year Limited Heat Exchanger Warranty for Commercial Use
- Five Year Limited Parts Warranty
- ASME Certified all models are certified by ASME and the National Board



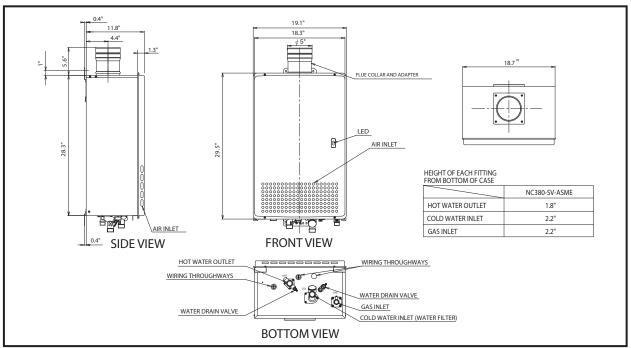
• Approvals - CSA, UPC, NSF, ASME, Low NOx Approved By SCAQMD (Rule 1146.2)







Dimensions

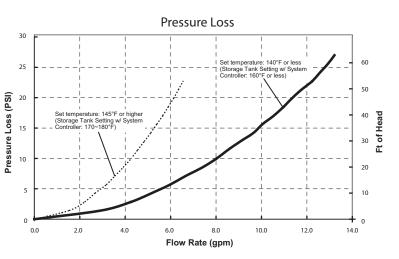


Flow Rates

Temperature Rise (°F)		70	100		
Flow Rate (GPM)	1-unit	8.9	6.2		
	2-unit	17.8	12.4		
	3-unit	26.7	18.6		
	6-unit	53.4	37.2		
	9-unit	80.1	55.8		
	12-unit	106.8	74.4		
	24-unit	213.6	148.8		
	1-unit	534	372		
	2-unit	1068	744		
	3-unit	1602	1116		
Flow Rate (GPH)	6-unit	3204	2232		
	9-unit	4806	3348		
	12-unit	6408	4464		
	24-unit	12816	8928		

Power Supply and Consumption

Model Name	Supply	Consumption
NC380-SV-ASME	120VAC (60 Hz), less than 4 amps	NG: 106W Freeze LP: 109W Prevention: 213W



NOTE: For Quick-Connect and Multi-System installations, pressure loss remains constant throughout the system regardless of the number of units installed. Multiply the total number of units in the system by the required flow rate from each unit to determine the total pressure loss from the chart above.

Temperature Settings and Options

	100-150°F (In 5°F intervals), 160, 170, *180°F (14 Options)
Default Temperature Options	120, 130, 140, *180°F (Default is 120°F)

*181.4°F actual output temperature

Specification

Commercial, gas-fired, wall-mounted water heater(s) shall be power vent Model NC380 Series as manufactured by Noritz America Corporation. The water heater(s) shall have a 5-year limited Heat Exchanger warranty and a 5-year limited Parts warranty per Noritz Limited Warranty. Unit(s) shall be designed to burn natural/propane gas and certified by CSA International to the latest edition of ANSI standard Z21.10.3/CSA 4.3. Water heater(s) shall have a nominal flow rate capacity of ______ GPH @ 100°F rise with rated input of ______ BTU/hr. Water heater(s) shall be vented with 5" Category III stainless steel vent pipeat a distance not to exceed 15' (or equivalent) with 3 elbows terminating vertically or horizontally. Water heater(s) is rated for 150 PSI working water pressure and 300 PSI test pressure. Unit(s) shall have a stainless steel burner, aluminum gas control valves, 3/4" inlet gas connection, and 1" brass inlet/outlet water connections. Each unit weighs 105 lbs. Unit(s) shall include features such as an adjustment for high elevation installations, temperature lockout, and 14 temperature options from 100-150°F in 5°F intervals and 160-180°F in 10°F intervals. The heater(s) shall be controlled by an internal circuit board that monitors the inlet and outlet temperatures with installed thermistors, sensing, and controlling flow rate to set point temperature with air-fuel ratio controls in order to maintain thermal combustion efficiency. Unit(s) shall include safety features such as flame sensor system, thermal cut-off fuses, wind pressure sum control device, overheat prevention device, freeze protection device, and fan rotator detector. Multi-system applications that require 2 units shall be installed by connecting the units using a single cable-only connection (Quick-Connect). Applications that require 3 to 24 units shall use a multi-unit central controller (System Controller). The water heater(s) exceeds the energy efficiency requirements of ASHRAE 90.1b-1992 and listed by SCAQMD rule 1146.2 Low NOx.

Noritz America reserves the right to discontinue, or change at any time, the designs and/or specifications of its products without notice.