

## Model N-0751M-DVC **Tankless Water Heater**

(VIEW FROM TOP)







**GAS INLET** 

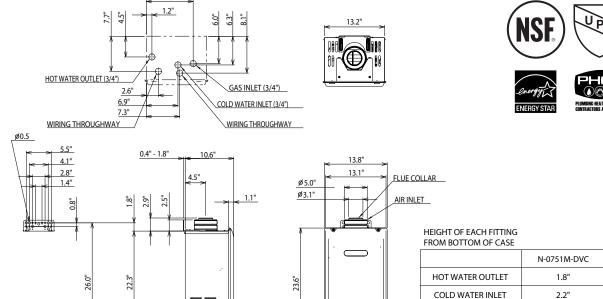
WIRING THROUGHWAY

GAS INLET\_\_\_\_\_COLD WATER INLET





2.2"



WIRING THROUGHWAY

HOT WATER OUTLET

H@U

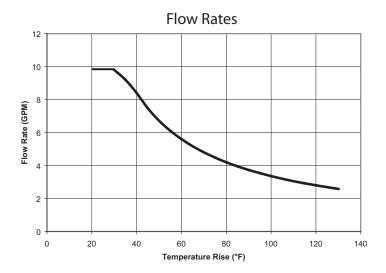
0.4" - 1.8"

ltem		Specification				
Model Name		N-0751M-DVC				
Туре	Installation	Indoor, Wall Hung				
	Air Supply/Exhaust	3"/5" Concentric Direct Vent (Sealed Combustion)				
Ignition		Direct Ignition				
Operating Water Pressure		15 - 150 PSI				
Minimum Flow Rate		0.5 GPM				
Gas Supply Pressure		NG : 4.0" - 10.5" LP : 8.0" - 14.0"				
Dimensions		23.6"(Height) x 13.8"(Width) x 10.2"(Depth)				
Weight		55 (pounds)				
Water Holding Capacity		0.2 Gallon				
Connection Sizes	Water Inlet	3/4"				
	Hot Water Outlet	3/4"				
	Gas Inlet	3/4"				
Power	Supply	120VAC(60Hz)				
	Consumption	NG: 85W LP: 100W Freeze Prevention 161W				
Material	Casing	Zincified Steel Plate / Polyester Coating				
	Flue Collar	Stainless Steel				
	Heat Exchanger	Copper Sheeting, Copper Tubing				
Safety Devices		Flame Rod, Thermal Fuse, Lightning Protection Device (ZNR),				
		Overheat Prevention Device, Freezing Prevention Device, Fan Rotation Detector				
Included Accessories		Remote Controller, Anchoring Screws				
Optional Accessories		Isolation Valves (#IK-WV-4), Pipe Cover (#PC-5S), ScaleShield (#SS-HB-1), Noritz Concentric Vent Pipe, Quick-Connect Cable (#QC-1M)				

0.8"

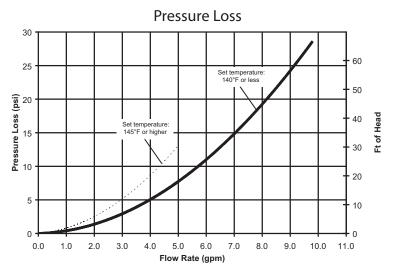
2.8" 4.1"

## Model N-0751M-DVC Product Performance



Temperature Rise (°F)	20	30	40	45	50	60	70	80	90	100	110	120	130
Flow Rate (GPM)	9.8	9.8	8.4	7.5	6.7	5.6	4.8	4.2	3.7	3.4	3.1	2.8	2.6

<sup>\*</sup>For peak flow rates in shaded areas, contact Noritz for proper setting.



ltem		Maximum Performance	Minimum Performance			
Gas	NG	199,900 btuh	11,000 btuh			
Consumption	LP	199,900 btuh	11,000 btuh			
Thermal Efficiency		84%				
Energy Factor		NG: 0.82 LP: 0.84				
	35°F Rise	9.2 Gal/min.				
Hot Water	45°F Rise	7.5 Gal/min.				
Capacity	77°F Rise	4.4 Gal/min.				
	100°F Rise	3.4 Gal/min.				
Capacity Range		0.5 - 9.8 Gal/min.				
Temperature Settings		100-150°F (In 5°F intervals) ,160, 170, 180°F (14 Options)				
Default Temperature Options		120, 130, 140, 180°F (Default is 120°F)				
Features		Quick-Connect (2 units), Pump Control, Temperature Lockout, High Elevation Adjustment				
Warranty		12/5- Residential, 3/5- Commercial or Circulation Use				
Approvals		CSA, UPC, NSF, Low NOx Approved By SCAQMD, Suitable for Installation in a Manufactured (Mobile) Home				

Noritz America reserves the right to discontinue, or change at any time, the designs and/or specifications of its products without notice.